Headlamps and Inserts

HELLA has manufactured headlamp systems for more than 100 years. The durability and reliability of HELLA products has made HELLA a world leader in headlamp technology.





Contents

Headlamps and Inserts

90mm Universal Headlamps	86-87
Semi Sealed Headlamps and Housings - 7" Round	88-89
Semi Sealed Headlamps - 5 ¾" Round	90-91
Semi Sealed Headlamps and Housings - Rectangular	92-93
BMW 3 Series Lamps	
BMW 3 and 5 Series Lamps	
BMW 5 Series Lamps	
BMW 3, 5, and 7 Series Headlamps	
Universal Headlamps/VW Golf MK III-MK IV	
Headlamp Accessories	
5 ¾" Conventional Sealed Beams	
4 ½" Conventional Sealed Beams	

Bi-LED 90mm Premium LED Module - 12/24 Volt

LED dipped/main beam headlamp featuring a generous spread of light and strong main beam for the open road. Low power consumption and ultra long life equates to economical running costs compared to a bulb lamp. Exceptional white light output and extremely homogeneous illumination for reduced driver strain which means greater safety.



H7 Bi-Halogen Headlamp

Compact H7 dipped/main beam headlamp. Pattern-free hardened glass lens and Free-Form (FF) cast aluminium reflector. Excellent light output and extremely homogeneous illumination with virtually no scatter. Straight-forward installation with 3 pre-mounted adjustment screws on the vehicle body.





Part Number	1032	
Voltage	Multivolt [™] for optim	um brightness in 12 and 24 volt systems.
Power Consumption	Dipped beam: Main beam:	30W 60W
Spare Parts	9.1029.11 4983	Mounting frame 3 pole super seal plug set
Compliance	El) 3159	Ē1) 6189



BULB ECE П 1LL 009 998-011 12 VOLT Part Number 1LL 009 998-051 24 VOLT Bulbs to Suit 12V CA1255 24V CA2470 Spare Parts 9.1029.11 Mounting frame 9.1534.05 Bulb connector (E1) 2484 Compliance



Headlamp Adjusters

Adjuster to suit 90mm headlamps.

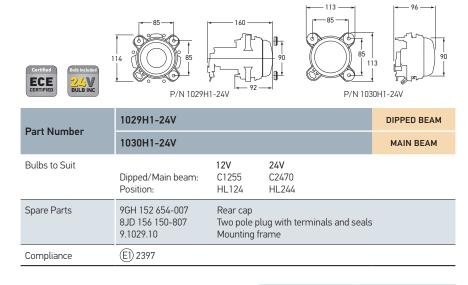


www.hella.co.nz

Part Number	15297700 (Pack	< of 3)	H7 HEADLAMPS
Part Number	25416300 (Pack of 3)		H1 HEADLAMPS
To Suit	P/N 15297700 P/N 25416300	H7 P/Ns 1029-24V and 1030-24V P/Ns 1029H1-24V and 1030H1-24V	



P/N 25416300



H1 Headlamp - 24 Volt

H1 headlamps with die cast aluminium reflector and hardened glass lens.



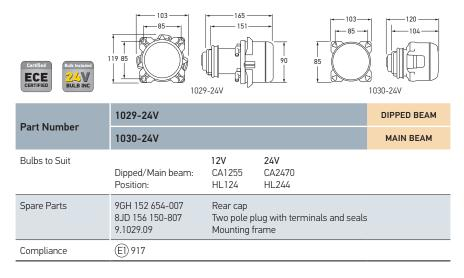


P/N 9.1029.10

P/N 8JD 156 150-807



P/N 1030H1-24V





H7 Headlamp - 24 Volt

Compact H7 headlamps with glass lens for buses, coaches and mobile homes. Includes headlamp adjusters.





178mm H4 Halogen High/Low Beam Insert

Semi-sealed headlamp with sealing cap.



				Certified ECE CERTIFIED
Part Number	1056			
Bulbs to Suit	Headlamp:	12V XD1260/55	24V XD2475/70	
Compliance	E4 53			
Where front position lan	np is required, use P/I	N 1058.		



178mm H4 Halogen High/Low Beam Insert

Semi-sealed headlamp with front position lamp bulb holder (includes P/N HL124 bulb) and sealing boot.



Part Number	1058		
Bulbs to Suit	Headlamp: Front position:	12V XD1260/55 HL124	24V XD2475/70 HL244
Compliance	E4) 53		



178mm H4 Halogen High/Low Beam Insert - Hardened Glass

High performance Halogen headlamp insert fitted with extremely robust hardened glass lens providing maximum resistance when subjected to high operating temperatures and thermal shock. Ideal for 24 volt and high wattage bulb applications. Supplied complete with sealing boot and front position lamp bulb holder assembly.



www.hella.co.nz

Part Number	1058HD			
Bulbs to Suit	Headlamp: Front position:	1 2V XD1260/55 HL124	24V XD2475/70 HL244	
Compliance	(E4) 53			



Rear view

Certified

Certified ECE CERTIFIED

SEMI SEALED HEADLAMPS AND HOUSINGS - 7" ROUND

178mm Halogen Driving Lamp Insert

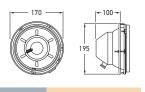
Suitable for use as high beam headlamp in most 178mm round headlamp carriers (eg. P/N 1016).

178mm Headlamp Housing

Headlamp housing and chrome rim for halogen or conventional sealed beams and inserts 178mm in diameter. Fully sealed steel cowl, complete with adjusting mechanism for vertical and horizontal alignment, sealing gasket, stainless steel retaining rim and 3 pin wiring harness with separate park lamp connection. Ideal for truck, bus or body builders. Suits Mercedes, Kenworth, Mack, White etc. Outer chrome rim (P/N 1017) to suit headlamp housing P/N 1016.



Certified ECEE CERTIFIED			
Part Number	9.1358.01		
Bulbs to Suit	12V 24V	YC1255 YC2470	
Compliance	E1) 14529		

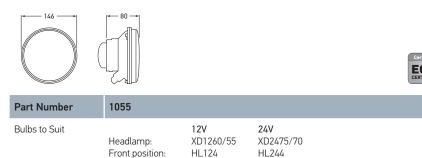


Part Number	1016	HEADLAMP HOUSING
Part Number	1017	CHROME RIM

146mm H4 Halogen High/Low Beam Insert

Semi-sealed headlamp with front position lamp bulb holder (includes P/N HL124 bulb) and sealing boot. Suitable for dual headlamp systems.





Sealing boot

Front position bulb holder

 Spare Parts
 13839700 9GH 126 647-011

 Compliance
 (Ē1) 17031



146mm H4 Halogen High/Low Beam Insert - Hardened Glass

High performance Halogen headlamp insert fitted with extremely robust hardened glass lens, providing maximum resistance when subjected to high operating temperatures and thermal shock. Ideal for 24 volt and high wattage bulb applications. Supplied complete with sealing boot and front position lamp bulb holder assembly.



Part Number	1055HD		
Bulbs to Suit	Headlamp: Front position:	12V XD1260/55 HL124	24V XD2475/70 HL244
Compliance	(E1) 17031		



146mm H1 Halogen Low Beam Insert

Low beam insert with front position lamp bulb holder and sealing boot. Suitable for dual headlamp systems.



www.hella.co.nz

Part Number	1054			
Bulbs to Suit	Headlamp: Front position:	1 2V C1255 HL124	24V C2470 HL244	
Spare Part	9GH 113 763-001	Sealing boot		
Compliance	E1) 7076			



Certified ECE CERTIFIED

1053

Headlamp:

(E1) 14464

Earth terminal is a 'Post' (bullet) type connection.

9GH 113 763-001

12V

C1255

Sealing boot

ECE

Part Number

Bulbs to Suit

Spare Part

Compliance

146mm H1 Halogen High Beam Insert

Semi-sealed headlamp, for high beam section of dual headlamp systems with sealing boot.







146

Rear view

24V

C2470

Sealing boot



146mm H1 Halogen Long Range Driving Insert

Semi-sealed headlamp, for high beam section of dual headlamp systems and sealing boot.

Part Number	1040			
Bulbs to Suit	Headlamp:	12V C1255	24V C2470	
Spare Part	9GH 113 763-001	Sealing boot		



Sealing boot

Rear view





165 x 100mm H4 Halogen High/Low Beam Insert

Semi-sealed headlamp and front position lamp with sealing boot.



167	
]	

Part Number	1044			
Bulbs to Suit	Headlamp: Front position:	12V XD1260/55 HL124	24V XD2475/70 HL244	
Spare Part	9FF 126 444-001	Front position	bulb holder	
Compliance	E1) 7197			



Rear view

165 x 100mm H4 Halogen High/Low Beam Insert

Semi-sealed headlamp with sealing boot and wiring adaptor.



Part Number	1042		
Bulbs to Suit	Headlamp:	12V XD1260/55	24V XD2475/70
Spare Part	9GH 126 647-011	Sealing boot	
Compliance	E1 7197		



165 x 100mm H1 Halogen **High Beam Insert**

Semi-sealed headlamp with sealing cap.



92

Part Number	1041			
Bulbs to Suit	Headlamp:	1 2V C1255	24V C2470	
Compliance	(E1) 24504			



Rear view

1024

Part Number

ECE

SEMI SEALED HEADLAMPS AND **HOUSINGS - RECTANGULAR**

200 x 142mm H4 Halogen High/Low Beam Insert

Semi-sealed headlamp with front position lamp bulb holder (includes P/N HL124 bulb).

Part Number	1043		
Bulbs to Suit	Headlamp: Front position:	12V XD1260/55 HL124	24V XD2475/70 HL244
Spare Parts	13839700 9GH 126 647-011	Front position b Sealing boot	ulb holder
Compliance	E1) 17009	E1) 17119	



Rear view

Sealing boot

70



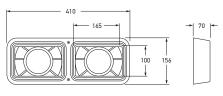
Rectangular Headlamp Housing

Suits 200 x 142mm rectangular headlamp units (P/N 1043). Ideal for truck, bus or body builders.



		-5

200



Twin Rectangular Headlamp Housing For most 165 x 100mm rectangular headlamp

units. Chrome plated outer rim. Complete with adjusting mechanisms for vertical/horizontal alignment and wiring loom. Ideal for truck, bus ody builders.



→ 165 →			70	F
		1		ι
	100	156		â
(<u> </u>	ļ		ā

			С
Part Number	1025		
Spare Part	9.1025.07	Chrome plated outer rim	

Bulb Included Certified

ECE

3-Series (E36) Compact 03/94 - 08/00

HEADLAMPS & INSERTS



	HEADLAMP (HB3/HB4) WITH ELECTRIC LEVELLER			
Part Number	1LJ 007 143-051	LH		
	1LJ 007 143-061		RH	
Bulbs to Suit	Dipped beam: Main beam: Position:	CC1255 CB1265 W125		
Spare Parts	9ES 145 251-005 9ES 145 252-005	Cover lens LH Cover lens RH		
Compliance	LH RH	(E1) 80 (E1) 81		

3-Series (E36) 09/90 - 09/94



	HEADLAMP (H1)		
Part Number	1AL 007 045-011	1	LH
	1AL 007 045-02	1	RH
Bulbs to Suit	Headlamp: Position:	C1255 x 2 W125	
Compliance	E1 8026		

3-Series (E36) 12/90 - 08/00

	and and		
		And and a state of the state of	
Contract			

	FOG LAMP (H1)		
Part Number	1NB 006 270-051	LH	
	1NB 006 270-061	RH	
Bulb to Suit	C1255		
Compliance	Ē1) 18236		

3-Series (E46) 02/98 - 09/01

Certified	Bulb Included
ECE	
CERTIFIED	BULBINC

ECE

	FOG LAMP (HB4)		
Part Number	1ND 007 646-011	LH	
	1ND 007 646-021	RH	
Bulb to Suit	CC1255		
Compliance	E13 305		

-	denter	
100		
4		ł
-		

5-Series (E60) 07/03 - 12/04

BMW 5-Series E60/E61 headlamp featuring Bi-Xenon° and Celis technology.

	HEADLAMP (BI-XENON [®])		
Part Number	1LL 160 695-001		LH
	1LL 160 696-001		RH
Bulbs to Suit	Dipped Beam: Main beam: Indicator:	D2S CA1255 RY1221	
Compliance	E1) 1490	(E1) 1491	



5-Series (E60) 07/03 - 03/07

Clear lens style tail lamps. Includes two tail lamp assemblies with instructions.



www.hella.co.nz



Part Number	2SK 008 679-811	SET
Compliance	E4 10139	

SET



		Ň	
	HEADLAMP (H7/H7) WITH ELECTRIC LEVELLER		
Part Number	1LL 008 053-591		LH
	1LL 008 053-601	l i i i i i i i i i i i i i i i i i i i	RH
Bulbs to Suit	Headlamp: Indicator: Position:	CA1255 x 2 RY1221 YL1210	
Spare Part	9DX 153 746-011	Position lamp bulb holder	
Compliance	(E1) 1182		

8KB 157 198-801

Part Number

Headlamp Adaptor Lead Set

To adapt headlamp P/Ns 1LL 008 053-591/-601 to E39 from 12/95 to 09/00. One set required per car.



5-Series (E39) 09/97 - 08/00

Front fog lamps with H7 bulbs and Free-Form (FF) reflector.



Innovative combination rear lamp with a brilliant appearance using the Celis light guide technology for the tail light function. The position light is produced by 8 red LEDs arranged in horizontal light guide strips.



		bincluded Certified ECE CERTIFIED
	FOG LAMP (H7)	
Part Number	1NA 009 026-011	LH
	1NA 009 026-021	RH
Bulb to Suit	CA1255	
Compliance	E12 19094	
	·	

			Bulb In	V ECE
Part Number	2VP 008 272-861	l i i i i i i i i i i i i i i i i i i i		SET
Bulbs to Suit	Stop: Indicator:	R1221 RY1221		
Compliance	E1) 1070	E1) 1071		

5-Series (E34) 09/88 - 03/97 and 7-Series (E32) 09/88 - 05/94

Certified ECE CERTIFIED

Certified

ECE

Part Number

Bulb to Suit

Compliance

DIPPED BEAM LENS

9BG 135 941-011

9BG 135 942-011

Dipped beam:

Main beam:

(E1) 7407

(E1) 34572

C1255

	DIPPED BEAM LENS		MAIN BEAM (H1)	
Part Number	9BG 135 927-011		1K3 132 253-011	LH
	9BG 135 928-011		1K3 132 266-011	RH
Bulb to Suit	C1255			
Compliance	Dipped beam: Main beam:	(E1) 7407 (E1) 34572		



3-Series (E30) 01/83 - 08/87

CERTIFIED		
	MAIN BEAM (H1)	
Part Number	1K3 126 046-001	LH
	1K3 126 680-001	RH
Bulb to Suit	C1255	
Compliance	Ē1) 14464	

MAIN BEAM (H1)

1K3 134 855-011

1K3 134 856-011



3-Series (E30) 09/88 - 06/94



Main Beam

LH

RH

ECE

ECE

Headlamp/Front Direction Indicator/Front Position Lamp

Housing made of black impact and chemical resistant material. Suitable for 146mm (5 ¾") H4 headlamp inserts.



Part Number 100

352

320

195

155

-120

Part Number	1001		
Mounting	Suitable for horizontal and vertical mounting.		
Bulbs to Suit	Dipped/Main beam: Indicator: Position:	12V XD1260/55 R1221 HL124	24V XD2475/70 R2421 HL244
Spare Parts	1055 9.1001.01	Headlamp insert Lens - Indicator	
Compliance	Headlamp: Indicator:	E1 17031 E12 016086	

190

H4 Halogen High/Low Beam Headlamp Assembly

Lamp unit, lens dimensions 352 x 195mm, complete with mounting frame and adjusting mechanisms for vertical and horizontal alignment. Fully enclosed housing with removable rear sealing cap for bulb replacement access. Ideal for truck, bus or body builders.



Headlamp VW Golf III (11/91 - 8/97)

Headlamp for vehicles with or without headlamp leveller.



Headlamp \	/W Golf III
(11/91 - 8/9	97)

Headlamp for use with H4 bulb.



	1LJ 007 235-251			LH
Part Number	1LJ 007 235-261	RH		
Bulbs to Suit	Headlamp: Position:	XD1260/55 W125		
Compliance	LH:	El) 17191	RH:	El) 17192

<u>} </u>				BOLBINC	CERTIFIED
Part Number	1027				
Mounting	Simple four point	mounting.			
Bulbs to Suit	Headlamp: Front position:	1 2V XD1260/55 HL124	24V XD2475/70 HL244		
Spare Parts	9.1027.01 9.1027.02 9.1027.04	Clear lens Reflector Sealing cap			
Compliance	El) 17016				

					CERTIFIED
Part Number	1LJ 006 360-671				LH
Part Number	1LJ 006 360-681				RH
Bulbs to Suit	Headlamp: Position:	CA1255 x 2 W125			
Compliance	LH:	(E1) 27001 (E1) 44468	RH:	(E1) 27002 (E1) 44469	

Certified ECE CERTIFIED
LH

Part Number

Part Number

To Suit

4972-H1

4972-H4

4972-H7

5DV 007 760-631

5DV 007 810-171

See page 146 for HID work lamp power packs.

Bulb P/Ns D2S and D2R.

Bulb Connectors

H1

H4

H7

12 VOLT

24 VOLT

Plug with pre-installed leads and crimp connectors (H1 and H7). Adapts to original wiring by crimp connector and heat shrink insulator, H4 version with 200mm leads (no connectors).



HID Gas Discharge (G3) Power Pack



Dent Number	5DV 008 855-001	12 VOLT		
Part Number	5DV 008 856-001	24 VOLT		
To Suit Bulb P/Ns D1S and D1R.				
See page 146 for HID work lamp power packs.				



HID Gas Discharge Ignitor



Part Number	Number 5DD 008 319-501	
To Suit	Bulb P/Ns D2S and D2R	

5 ¾" CONVENTIONAL SEALED BEAMS

HEADLAMPS AND INSERTS

SEALED BEAN	EALED BEAM CHART BY DIMENSION							
146ММ (5 ¾")			114MM (4 ½"					
Part Number	Voltage/Wattage	Description	Trade No.	Part Number	Voltage/Wattage	Description	Trade No	
1078	12V-60W	Flood	4478	1085	12V-35W	Flood	4411	
1080	24V-80/60W	High/low	4579-2	1087	12V-30W	Spot	4416	
1094	12V-100W	Long range	4537-2	1089	12V-100W	Spot - long range	4509	
1096	24V-60W	Flood	4578	1092	24V-50W	Spot	4505	
				1098	12V-40/40W	High/low	4440X	

146mm Flood Lamp Beam

Flood lamp beam to suit construction and industrial machinery.



2 contact lugs

Part Number	1078
Trade Part No.	4478
Voltage	12V
Power Consumption	60W

146mm High/Low Beam

High/low beam to suit construction and industrial machinery.



146mm Long Range Beam

Search lamp/work lamp beam.



146mm Flood Lamp Beam

Flood lamp beam to suit construction and industrial machinery.





Part Number	1080				
Trade Part No.	4579-2				
Voltage	24V				
Power Consumption	Dipped beam:	60W	Main beam:	80W	
Not for road use as light pattern is for right-hand side traffic.					



2 screw terminals

Part Number	1094
Trade Part No.	4537-2
Voltage	12V
Power Consumption	100W



2 contact lugs

Part Number	1096
Trade Part No.	4578
Voltage	24V
Power Consumption	60W

1085

4411

12V

35W

1087

4416 12V

30W

100W

Part Number

Trade Part No.

Part Number

Trade Part No.

Trade Part No.

Power Consumption

Voltage

Power Consumption

Voltage

Power Consumption

Voltage

114mm Flood Lamp Beam

Flood lamp beam to suit tractor applications.



114mm Spot Lamp Beam

Spot lamp beam to suit hand held spot lamp P/N 1521 and automotive applications.



114mm Spot Lamp/Long Range Beam

Spot lamp beam to suit hand held spot lamp P/N 1520.



114mm Spot Lamp Beam

Spot lamp beam to suit hand held spot lamp P/N 1525.



114mm Spot High/Low Beam

High/low beam to suit tractor and automotive applications.

www.hella.co.nz



2 screw terminals 1089 Part Number 4509 12V



 \oplus \oplus

2 screw terminals

 \oplus \oplus

 \oplus \oplus

2 screw terminals

2 screw terminals

Part Number	1092
Trade Part No.	4505
Voltage	24V
Power Consumption	50W



3 contact lugs

Part Number	1098
Trade Part No.	4440x
Voltage	12V
Power Consumption	Dipped/Low Beam: 40W